EyeBeam MB™

ENGINEERING

Interior Swivel LED light - Single Color

Black - PN: AVE-EMBILW-TB0 Silver - PN: AVE-EMBILW-TS0



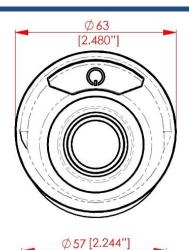


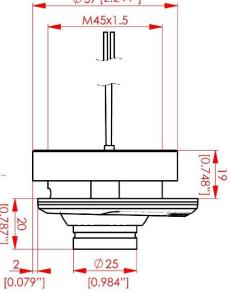
Specification

Dimensions: See drawing on the right Weight: 105 g / 3.704 oz Operating Voltage 9 - 36 VDC Range: 0.13 mA (@14V) Input Current: 0.09 mA (@28V) Output Power: 1.4 W from -40°C to +85°C **Ambient** Temperature: from -40°F to +185°F Every single SHORT press switching in sequence: 1. DIM (NVG) 2. FULL Bright Push Button 3. DIM (NVG) Function: 4. OFFLONG press switches the light OFF If the microswitch is STUCK the light will be switched OFF and

after ~10 secs the button backlight starts blinking indicating a

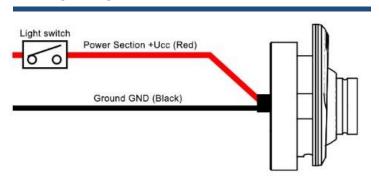
Drawing





Wiring Diagram

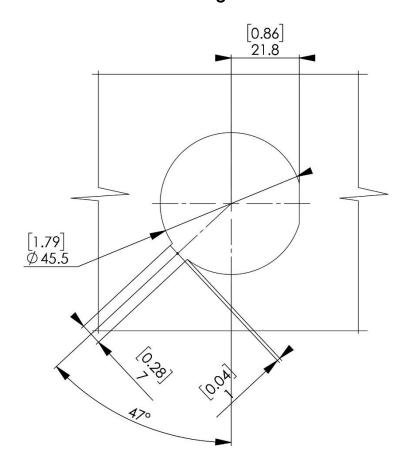
problem





Black - PN: AVE-EMBILW-TB0 Silver - PN: AVE-EMBILW-TS0

Mounting hole



Dimensions in mm [inches]